# **Town of Enfield**

# Audit Report Presentation June 30, 2021

Winston, Williams, Creech, Evans & Co., LLP

#### Summary

- For the 2021 year, the Town of Enfield was a State Single Audit which means expenditures related to state awards were more than \$500,000.
- There were no findings to report for the financial statements or the schedule of federal and state awards.

#### GASB #34 Highlights

Statement of Net Position-page 17

	2020	2021
Total assets		
& deferred outflows	\$ 21,751,448	\$ 23,038,037
Total liabilities		
& deferred inflows	2,887,294	3,348,005
Net Position	\$ 18,864,154	\$ 19,690,032

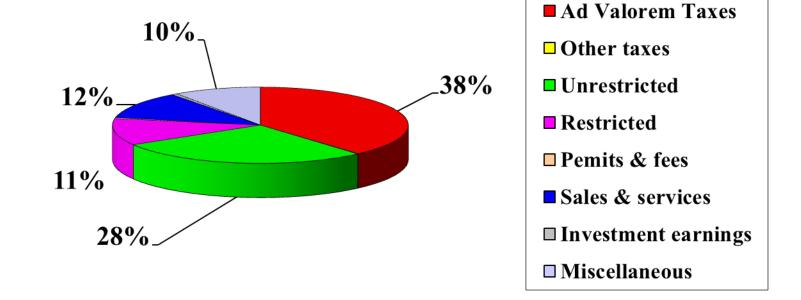
#### GASB #34 Highlights

Statement of Activities-page 18

	<u>2020</u>	<u>2021</u>
Revenues	\$ 5,735,688	6,417,072
Expenditures Increase in	<u>5,623,255</u>	5,587,282
Net Position	\$ 112,433	\$ 829,790

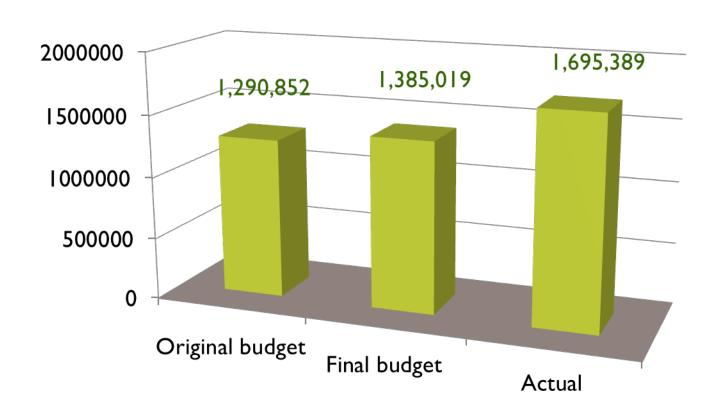
#### General Fund Revenues

page 22

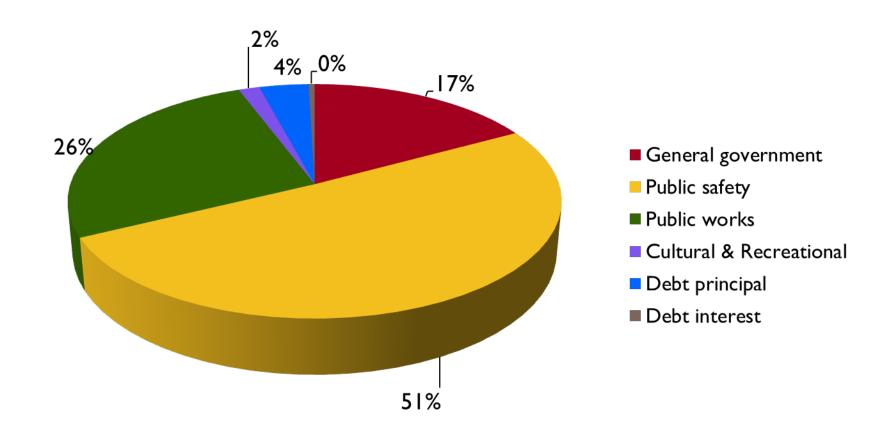




# General Fund Revenues p. 24

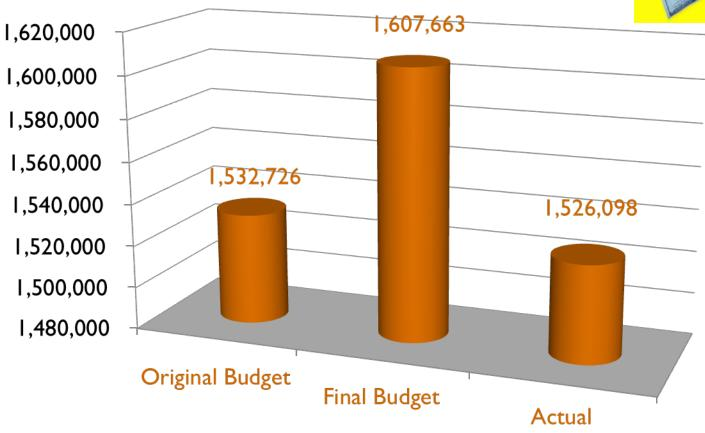


# General Fund Expenditures p. 24

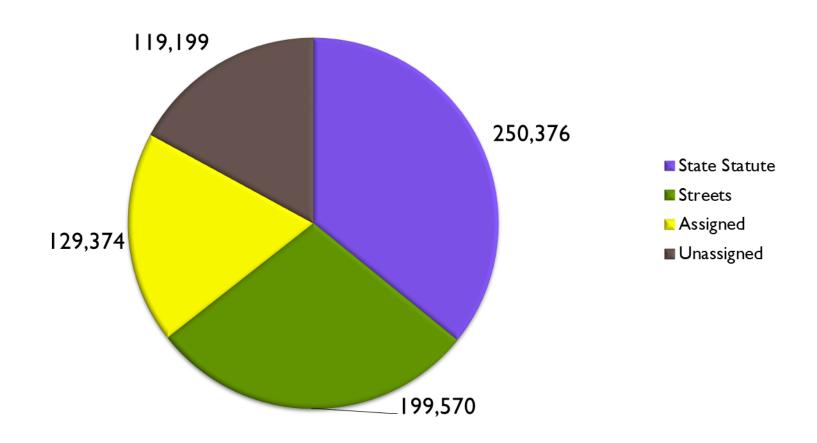


### General Fund Expenditures p. 24





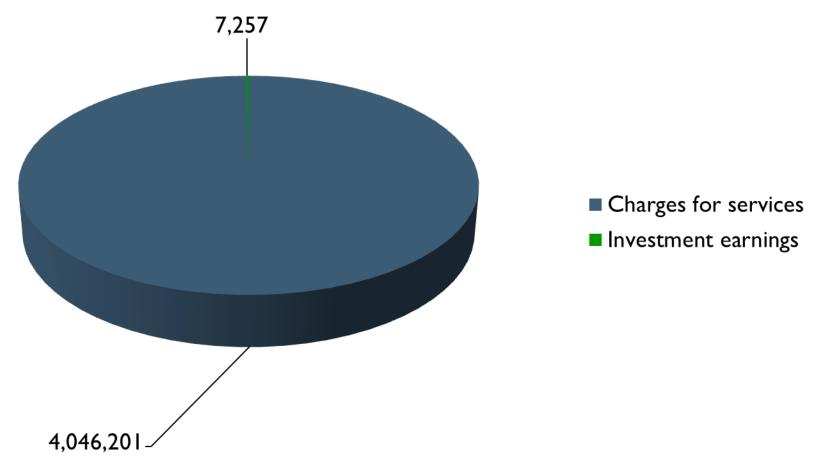
#### General Fund - Fund Balance



## Proprietary Revenues

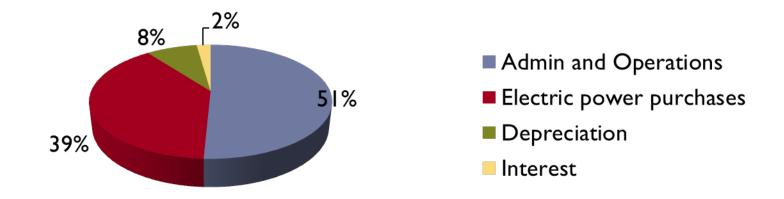
p. 26



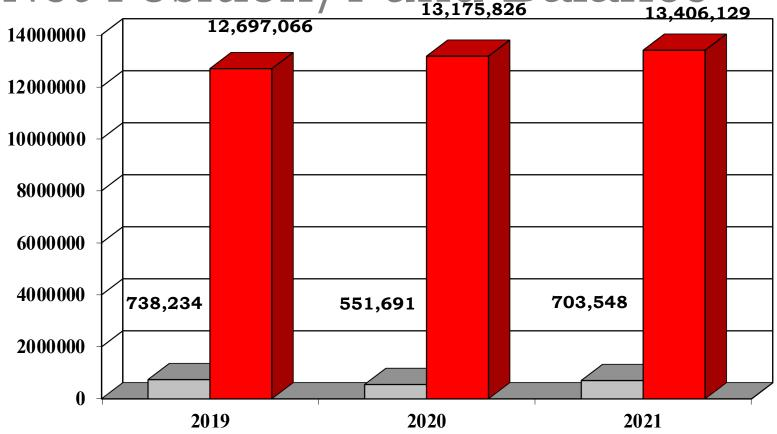




# Proprietary Expenditures page 26



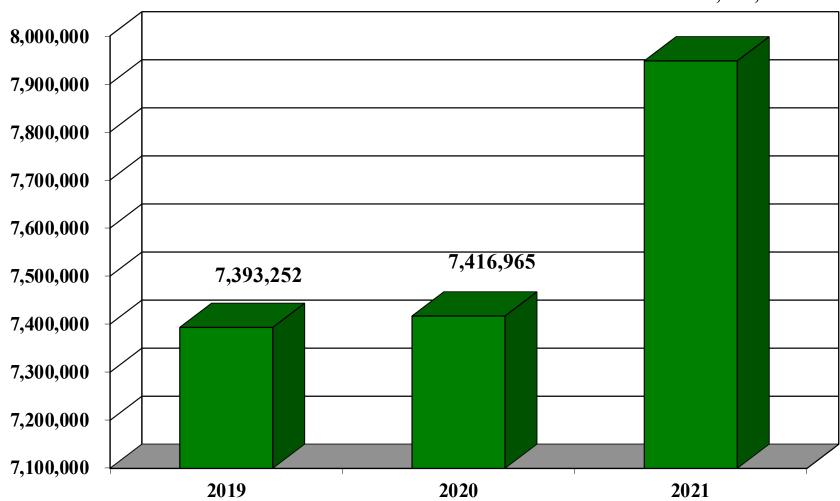
Net Position/Fund Balance



# Cash

#### Balances at June 30

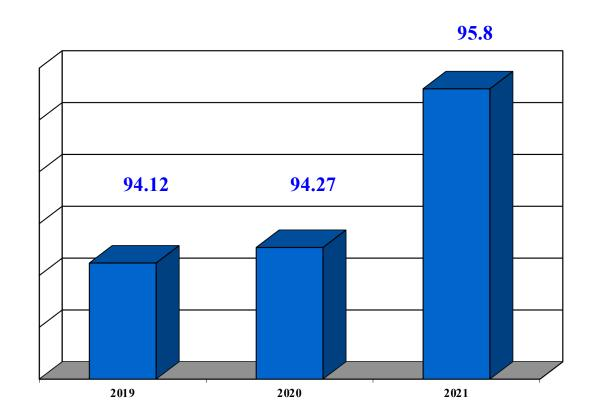




# Outstanding Debt

Southern Bank	Municipal complex	\$ 127,499
NC DEQ	Water project	137,300
Local Govt Commission	Sewer bonds A & B	1,616,000
NC DEQ	Water project	126,261
Total		\$ 2,007,060

#### Tax Collection Rate



#### Performance Indicators of Concern

▶ Fund Balance Available for Appropriation

General Fund Unrestricted Cash	268,124
General Fund Current Liabilities	(19,551)
Total	248,573
Divided by	
General Fund Expenditures	1,526,098
Percentage	16.29

